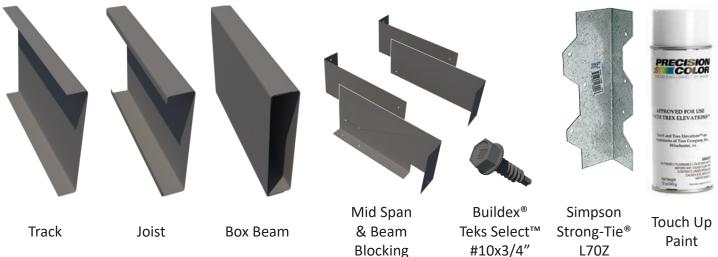




### **Typical Profiles & Accessories**

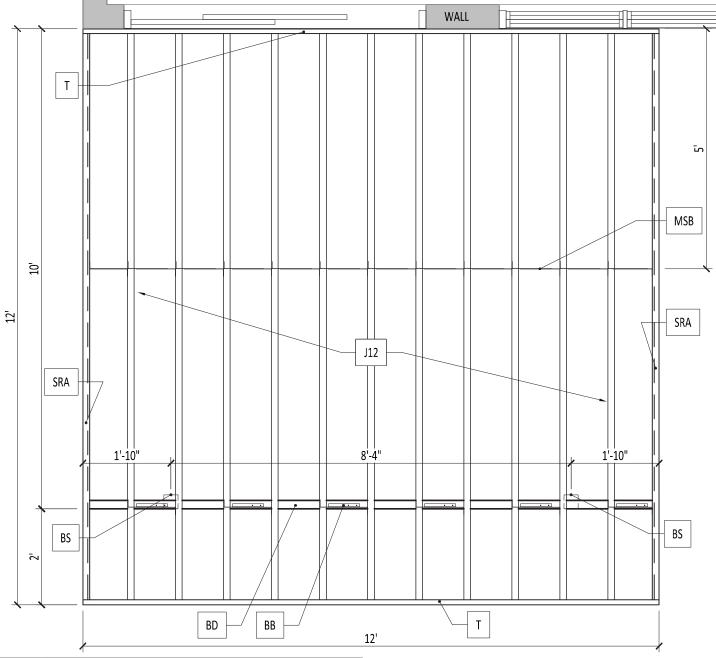


### **Disclaimer:**

- 1. This deck plan should be used only for an estimate of the required Trex Elevations materials (profiles and number of pieces).
- 2. It should not be used as a construction drawing for the deck substructure.
- 3. Your final design should be prepared by a licensed contractor, and must comply with local building codes.

### Attached to wall, Drop Beam w/ 2' Cantilever

## 12' x 12' Frame



Legend Key						
BB	Trex Elevations Beam Blocking					
BD	Drop Trex Elevations Box Beam					
BS	Beam Support by Other					
J12	Trex Elevations Joist @ 12" OC					
Т	Trex Elevations Track					
MSB	Trex Elevations Mid Span Blocking					
SRA	Side Rim Assembly (Track W/Joist nested inside)					

Design per Elevations Span Table: E-75, 75psf Total Design Load.

See Code Report CCRR-0186 and Trex Elevations Install Guide for details and notes.


Paper: Letter (8-1/2" x 11")




# 12' x 12' Frame

### **Standard Deck Board Patterns**

90 Degree



Diagonal



## **Estimated Material List**

(Attached to wall, Drop Beam w/ 2' Cantilever)

90 Degree & Diagonal						
Components	Qty					
Joist 12'	13					
Track 12'	4					
Beam 12'	1					
Mid Span Blocking	12					
Beam Blocking	6					
Beam Cap	2					
Buildex Teks Select*	475					
L70Z	13					
Touch Up Paint 1						
Beam Support by	Other					

Design per Elevations Span Table: E-75, 75psf Total Design Load.

See Code Report CCRR-0186 and Trex Elevations Install Guide for details and notes.

Frame Modifier	Track 12'	Beam 12'	Beam Blocking	Beam Cap	Buildex Teks Select*	L70Z			
Flush Beam	-1		-6	-2	-20	+13			
Free Standing w/ 2' Cantilever		+1	+6	+2		-13			
Applies to all deck board layouts									

Notes:

\*Quantity has a 10% Waste Factor Added to Calculation



# 12' x 12' Frame

#### **Specialty Patterns**

### Adjustments to Standard Pattern Material List

Single Picture Frame Border	Joist 12'	Track 12'	Mid Span Blocking	Beam Blocking	Buildex Teks Select*	L70Z
Qty	+1	+2	-1	-1	+40	+1

Double Picture Frame Border	Joist 12'	Track 12'	Mid Span Blocking	Beam Blocking	Buildex Teks Select*	L70Z
Qty	+4	+4	-4	-1	+120	+4

Single Picture Frame Border w/ Breaker Board	Joist 12'	Track 12'	Mid Span Blocking	Beam Blocking	Buildex Teks Select*	L70Z
Qty	+1	+3	-2	-2	+50	+1

Single Picture Frame Border w/ Diagonal Pattern	Joist 12'	Track 12'	Mid Span Blocking	Beam Blocking	Buildex Teks Select*	L70Z
Qty	+1	+4	-1	-1	+70	+1

Single Picture Frame Border w/ Herringbone Pattern	Joist 12'	Track 12'	Mid Span Blocking	Beam Blocking	Buildex Teks Select*	L70Z
Qty	+1	+5	-2	-2	+80	+1

Notes:

\*Quantity has a 10% Waste Factor Added to Calculation Sheet 4 of 4

