


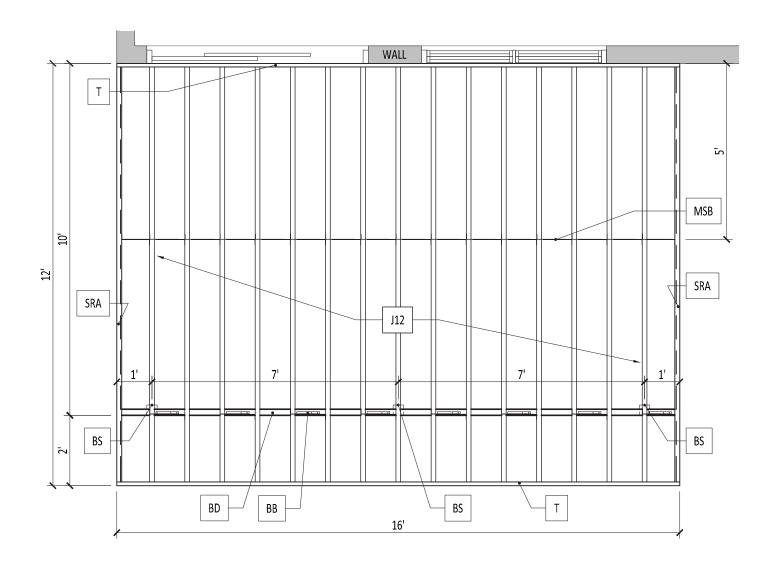


Typical Profiles & Accessories



Disclaimer:

- 1. This deck plan should be used only for an estimate of the required Trex Elevations materials (profiles and number of pieces).
- 2. It should not be used as a construction drawing for the deck substructure.
- 3. Your final design should be prepared by a licensed contractor, and must comply with local building codes.



Lege	Legend Key							
BB	Trex Elevations Beam Blocking							
BD	Drop Trex Elevations Box Beam							
BS	Beam Support by Other							
J12	Trex Elevations Joist @ 12" OC							
Т	Trex Elevations Track							
MSB	Trex Elevations Mid Span Blocking							
SRA	Side Rim Assembly (Track W/Joist nested inside)							

Design per Elevations Span Table: E-75, 75psf Total Design Load.


See Code Report CCRR-0186 and Trex Elevations Install Guide for details and notes.

Paper: Letter (8-1/2" x 11")




Standard Deck Board Patterns

90 Degree



Diagonal



Estimated Material List

(Attached to wall, Drop Beam w/ 2' Cantilever)

90 Degree & Diagonal						
Commonants	Qty					
Components	12'	16'				
Joist	17					
Track	2	2				
Beam		1				
Mid Span Blocking	16					
Beam Blocking	8					
Beam Cap	2	2				
Buildex Teks Select*	62	10				
L70Z	1	7				
Touch Up Paint	-	l				
Beam Support I	by Other					

Design per Elevations Span Table: E-75, 75psf Total Design Load.

See Code Report CCRR-0186 and Trex Elevations Install Guide for details and notes.

Frame Modifier	Track 16'	Beam 16'	Beam Blocking	Beam Cap	Buildex Teks Select*	L70Z		
Flush Beam	-1		-8	-2	-30	+17		
Free Standing w/ 2' Cantilever		+1	+8	+2		-17		
Applies to all deck board layouts								

Notes:





Specialty Patterns

Adjustments to Standard Pattern Material List

	1
	1
	1
	1
	1
	1
	1
	1
	1
	1
	1
	1
	1
	1


Single Picture Frame Border	Joist 12'	Track 12'	Mid Span Blocking	Blocking Blocking	Buildex Teks Select*	L70Z
Qty	+1	+2	-1	-1	+40	+1




Double Picture Frame Border	Joist 12'	Track 12'	Mid Span Blocking	Blocking	Buildex Teks Select*	L70Z
Qty	+4	+4	-4	-1	+120	+4



Single Picture Frame Border w/ Breaker Board	Joist 12'	Track 12'	Mid Span Blocking	Blocking	Buildex Teks Select*	L70Z
Qty	+1	+3	-2	-2	+50	+1



Single Pic Frame Bord Diagonal Pi	der w/	Joist	Track	Mid Span Blocking	Beam Blocking	Buildex Teks Select*	L70Z
12'		+1	+2	1	1	. 00	. 1
Qty	16′		+2	-1	-1 +80 +1	+1	



Single F Frame Bo Herringbor	order w/	Joist	Track	Mid Span Blocking	Blocking	Buildex Teks Select*	T)0Z
O+v	12'	+1	+3	2	2	.00	. 1
Qty	16′		+2	-2	-2	+90	+1

Notes:

